

Switch Mode Power Supplies Encapsulated Constant Current

TLM4036DC-0700

Description:

The TLM4036DC-0700 is a compact and lightweight Constant Current Switch Mode Power Supply. Waterproof design - IP66, NEMA 4 suitable for dry and damp locations. Convection cooled plastic housing. Some typical applications include LED's, Lighting, etc.

Specifications (@25C)

Electrical Specifications:

Input Voltage: 10-40Vdc

Power Factor: >0.9 at full load, 115Vac

Output*: .700Adc±5%, Vout range: 2 to (Vin-2Vdc)

Efficiency: 90% Typical at full load

Maximum power: 26W Output Current Regulation: ±5%

Protection: Short circuit protection: Auto-recovery

*Subject to Max power limitations



Operating Temperature: -40 to 60°C (De-rating: 1%/°C from 60-70°C)

Storage Temperature: -40 to 80°C

Operating Humidity: 5 to 95% RH (non-Condensing)

Cooling: Convection cooling

Vibration: 5 to 50Hz

MTBF: >100,000 Hours at full load and 25°C ambient conditions

General Specifications:

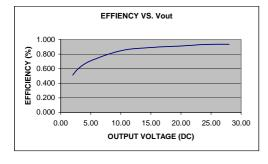
Connections: 4in leads - Input: 18 AWG; Output: 18 AWG

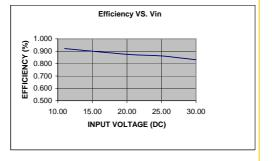
Dimensions (WxLxH): 32.0x31.0x15.0mm

Weight: 25g

Warranty: 3 years @ 40°C, 100% Load

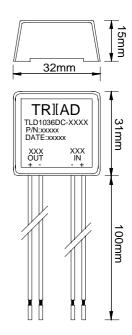
Performance Graphs:





RoHS Compliance: This power supply meets the requirements 2002/95/EC, know as the RoHS initiative.





TLM40 Series

26 Watt Constant Current Encapsulated DC/DC Switching Power Supply for Indoor & Outdoor IP66 / NEMA 4 Applications





Unit: mm Tolerance: ±1.0mm

SPECIFICATIONS (@25°C)

Input Characteristics

Input Voltage: 10-40 VDC

Output Characteristics

 $\begin{array}{ll} \mbox{Adjustment Range:} & \mbox{Fixed} \\ \mbox{Current Accuracy:} & \pm 5\% \end{array}$

Short Circuit Protection: Auto-Recovery
Output: 2VDC to (Vin - 4VDC)

(Subject to Max power limitations)

General Specifications

Dimension (LxWxH): 1.26 x 1.22 x 0.59" / 32 x 31 x 15mm

Weight: 120

Reliability (MTBF) >100k hrs. (Full Load & 25°C Operation)

Warranty: 3 years

Environmental Specifications

Operating Temperature: -40~+60°C Full Load,

derate 1%/°C from 60~70°C max

Storage Temperature: -40~+80°C

Cooling: Convection Cooled Operation
Humidity: 5~95% RH, non-condensing
Vibration: 5 - 50Hz, 2G 1min / cycle,

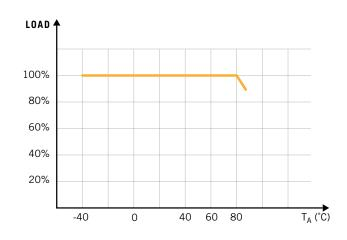
period of 60min, each axis

Reliability: >100k Hours MTBF (full load & 25°C)

CONNECTOR TYPES

Input: 18AWG Wire, 5 inch leads Output: 18AWG Wire, 5 inch leads

DERATING CURVE



Constant Current Models	ADC	Efficiency
TLM4036-DC-0350	350mA	90%
TLM4036-DC-0700	700mA	90%
TLM4036-DC-1000	1000mA	90%